
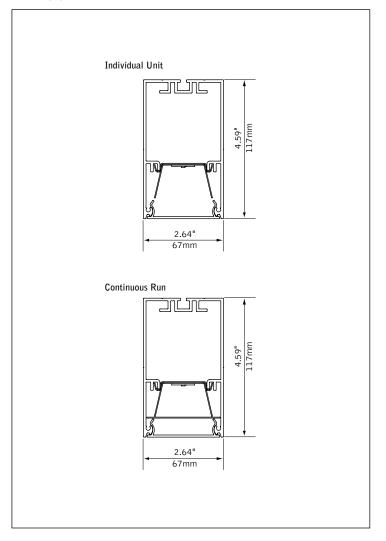
Seem® 2 LED - SURFACE MOUNT | WET LOCATION





DIMENSIONAL DATA



FEATURES

Narrow extruded aluminum 2.5" linear direct LED.

Individual units and continuous runs in 1' increments.

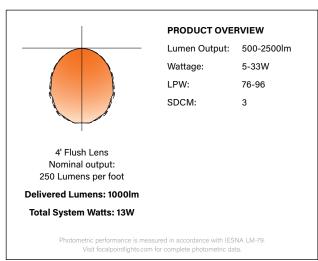
Frosted acrylic lens provides uninterrupted illumination, without pixels or shadows.

LED position and lens material optimized to provide the perfect blend of high performance and visual comfort.

Choice of output levels to meet a wide variety of application needs.

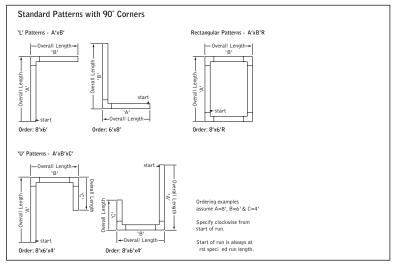
Available with The Naturals, a series of finishes that exude biophilic beauty.

PERFORMANCE



fixture: project

DETAILS



SPECIFICATIONS

LED System

Proprietary linear LED module incorporates premium LEDs on a robust platform to achieve excellent thermal management. LEDs are placed to promote a uniform appearance. Available in 3000K, 3500K or 4000K with CRI>80, 3SDCM. LED modules and drivers are replaceable from below.

Construction

One piece extruded aluminum housing. Cast aluminum end caps. 3' unit weight: 7.2 lbs., 4' unit weight: 9.6 lbs., 5' unit weight: 12 lbs.

Optic

Reflectors fabricated of 22 Ga. steel finished in High Reflectance White powder coat. Extruded acrylic lens .07" thick with satin finish, up to 8' continuous.

Electrical

Luminaires are pre-wired with factory installed branch circuit wiring and over-molded quick connects. Standard 120-277V constant current driver includes 0-10V analog dimming. Power factor > .9.

Emergency Battery

Output - 10 watts for 90 minutes. Maximum mounting height: 17.9ft.

Labels

UL and cUL Listed. Suitable for Dry, Damp or Wet Locations, indoor use only. Specify Outdoor rated (OD) for outdoor covered ceiling applications. IP65 per IEC 60529 ensures that the enclosure is dust-tight and protected against jet streams of water from any direction without any harmful effects.

Finish

Polyester powder coat applied over a multi-stage pre-treatment. Canopy and cord white as standard. The Naturals: 100% low VOC vinyl.

Lumen Maintenance

Reported: L70 > 61,000 hours Calculated: L70 at > 270,000 hours L90 > 61,000 hours L90 at > 73,000 hours

(Derived from EPA TM-21 calculator. Based on typical conditions, consult factory for additional data.)

Reliability

At Focal Point, our products are designed to stand the test of time. Each luminaire is engineered using superior components, manufactured with the utmost care and rigorously tested. Contact us for reliability data.

Warranty

LED System rated for operation in ambient environments up to 25°C. 5-year limited warranty. Fixture with Outdoor rated (OD) option must be installed in a covered ceiling and is warrantied for operation in ambient environments between -20°C to +40°C.

4' PERFORMANCE CHART

Shielding	Lumens per Foot	Delivered Lumens	Tested System Watts	LPW
	125LF	500	5	96
Flush Lens	250LF	1000	13	80
Flusii Lelis	375LF	1500	19	79
	625LF	2500	33	76

Based on 3500K, 80 CRI, 4' lengths. Lumen output may vary +/- 5%. Actual wattage may vary +/- 5%.

Focal Point LLC reserves the right to change specifications for product improvement without notification.

ORDERING		
Luminaire Series		FSM2LWLS
Seem 2 LED Wet Location	FSM2LWLS	
Shielding		FL
Flush Satin Lens	FL	
Lumen Output	1051.5	
125 Lumens per foot (LD1 & L11 only. 4' minimum.)	125LF	
250 Lumens per foot (LD1 & L11 only. 4' minimum.)	250LF	
375 Lumens per foot (4' minimum with LH1.)	375LF	
625 Lumens per foot (3' minimum with LH1.)	625LF	
Color Temperature		
3000K, 80+ CRI	30K	
3500K, 80+ CRI	35K	
4000K, 80+ CRI	40K	
Circuits & Zones		
1 Circuit, non-emergency Consult Ordering Guide on page 3 for multiple circuiting and zoning options	1C _C_Z_DL	
Voltage		UNV
120/277 UNV Volt	UNV	
Control System & Dimming Level		
0-10V - 10% Dimming	LD1	
0-10V - 1% Dimming	L11	
Lutron Hi-Lume EcoSystem (LDE1) - 1% Dimming	LH1	
(3' minimum length)		
Mounting		SM
Surface Mount	SM	
Factory Options (See Ordering Guide for ordering details for DC, EC, EM & ECD.)		
Daylight Circuit	_DC	
Emergency Circuit	_EC EM	
Emergency Battery Pack†	_	
Emergency Control Device [†] †(4' minimum. Not available at corners.)	_ECD	
IP65 Rated (individual units only)	IP65	
NSF Listed	NSF	
Outdoor Rated (LD1 only. Not available with EM.)	OD	
Finish		
(See finishes page for The Naturals options)	\\/LI	
Matte White Housing Luminaire Length	WH	
(3' minimum length)		
Specify luminaire/row length in 1' increments	X'	
Pattern Options		
(3' minimum length)		
'L' pattern 'U' pattern	A' x B' A' x B' x C'	
Rectangular pattern	A'xB'R	

ORDERING

Finishes



STANDARD FINISHES



THE NATURALS (25% SCALE)

